

Message from the School

Cedar Tree Academy is an elementary school that provides a foundation of knowledge to our youngest scholars. Students participate in an engaging curriculum, technology, fine arts and recreational activities in an effort to develop them academically, socially, emotionally and physically.



Total Students (2021-22 Ever-Enrolled): 492

Total Teachers: 24

Total School Leaders: 5

Grades Served: PK3, PK4, KG, 1, 2

Principal: Celenease Edison

Title-I Status: Yes

Local Education Agency (LEA): Cedar Tree Academy PCS

School Program Information

Not Provided

Parent Organization

Parent Organization Offered: No

School Instructional Hours

Monday:	07:45 AM - 03:30 PM
Tuesday:	07:45 AM - 03:30 PM
Wednesday:	07:45 AM - 03:30 PM
Thursday:	07:45 AM - 03:30 PM
Friday:	07:45 AM - 03:30 PM

School Uniforms Required: Yes Bus Line(s): B2 Metro Line(s): Anacostia Before Care Offered: Yes • Cost: Paid After Care Offered: Yes • Cost: Paid

Extracurricular & Enrichment Activities

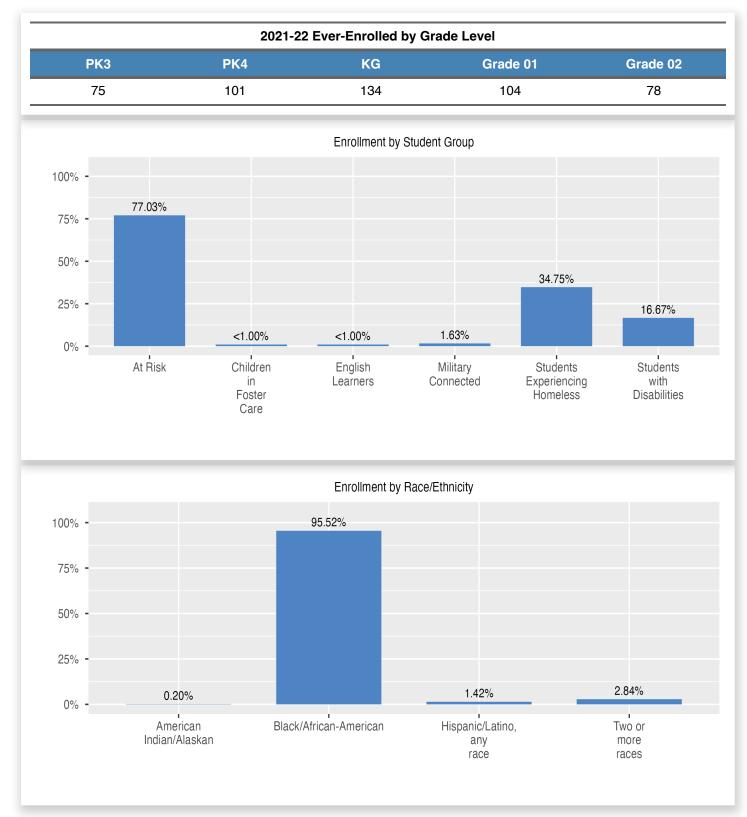
Tutoring Program Summer Enrichment Program Spanish Technology Music Recreational Activities





288 School Enrollment

The ever-enrolled count is the total number of students who are enrolled at any point during the school year; a student who attends a school for one day or 180 days is counted the same way. For this reason, the ever-enrolled count will always be larger than the audit count.

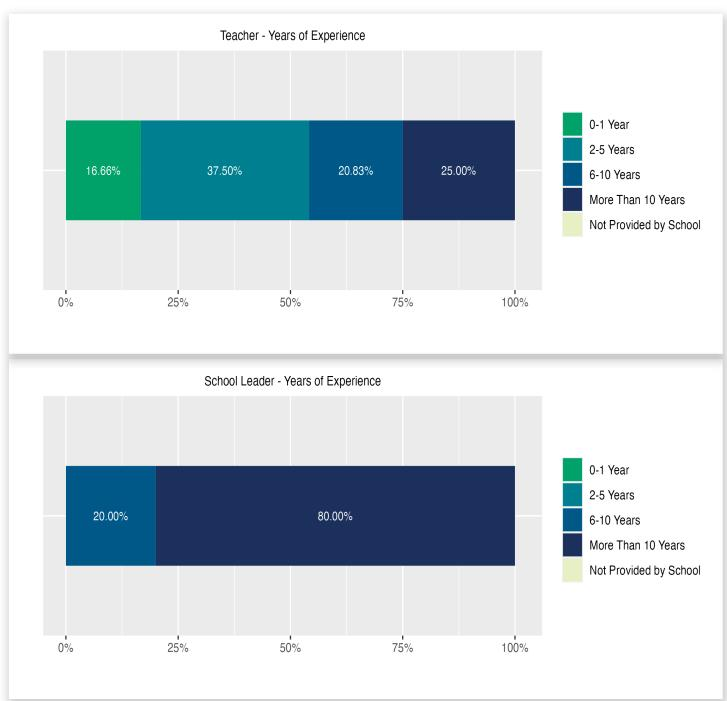






Teacher and School Leader Data

This page includes information about teacher experience levels in DC Public Schools and public charter schools. For DC Public Schools, it also includes information about credentialed and in-field teachers.



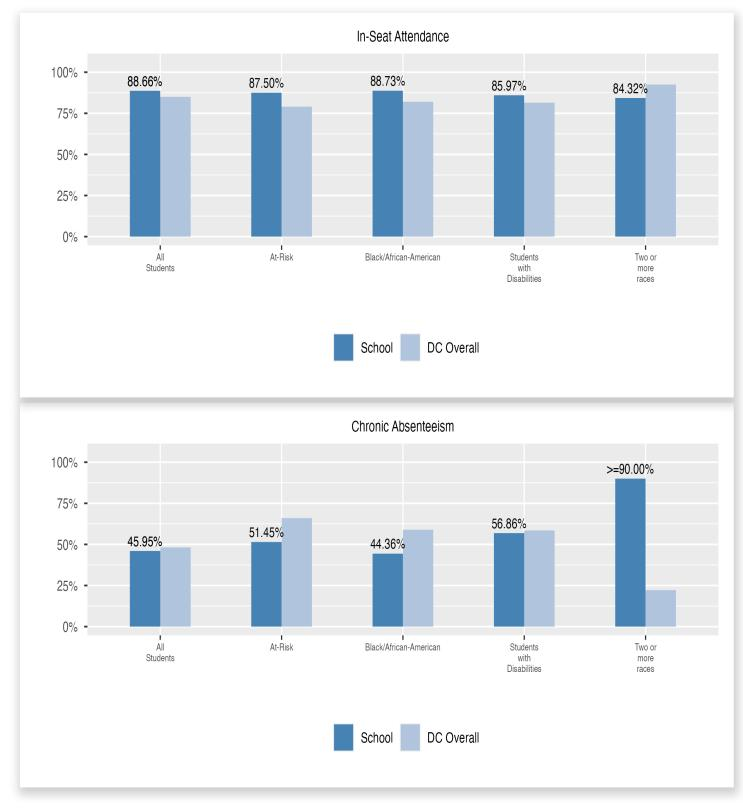
School Safety and Discipline

Information about discipline and school safety in DC, in accordance with the U.S. Department of Education's Civil Rights Data collection, including suspensions and expulsions for students, school related arrests, reported incidents of violence, bullying, and harassment are available in the OSSE Discipline report and data files (https://osse.dc.gov/page/data-and-reports-0).



Attendance

Review information on attendance below, including in-seat attendance for all students (there is a separate measure of attendance for pre-K students, since pre-K is not compulsory), and the percentage of students chronically absent, meaning that they miss at least 10% of the school days for which they are enrolled throughout the school year at the school.

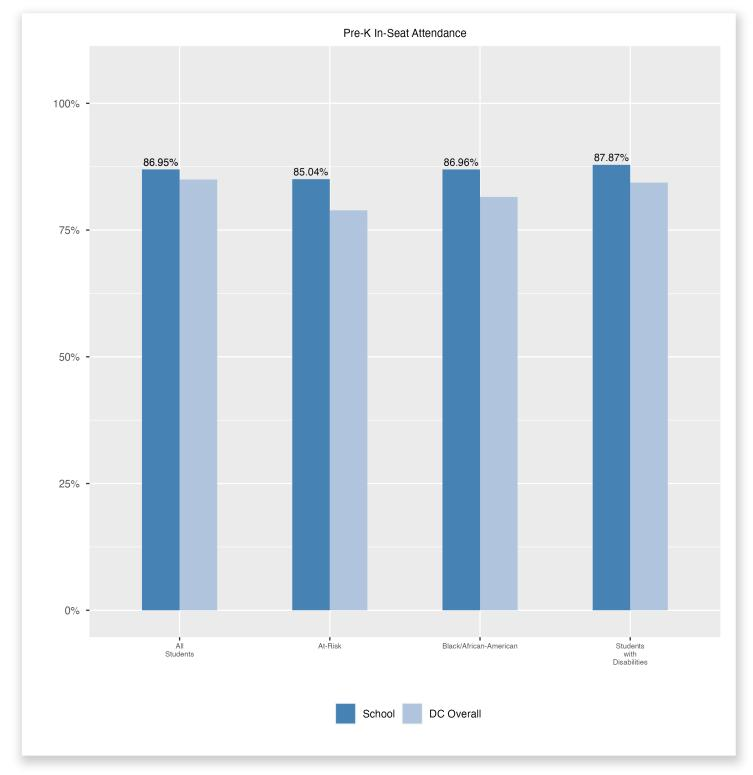






Here-K In-Seat Attendance

Review information on attendance at the school. This includes in-seat attendance for all students (including a separate measure of attendance for pre-K students, since pre-K is not compulsory), the percentage of students chronically absent, meaning that they miss at least 10% of the school days for which they are enrolled throughout the school year at the school.





Student Enrollment Changes

Explore information on how much the population at the school changes throughout the year or from year to year. It shows information about changes in enrollment, including whether students leave or enter the school mid-year, and whether eligible students choose to re-enroll in the school.

